# RACK BACK





CLIPS UPRIGHTS JPRIGHT WIDTH

# Pallet RACK BACK™

WIRECRAFTERS, INC. • 800/626-1816 • LOUISVILLE, KY

# Add SAFETY and SECURITY

It's simple with our modular RACK BACK™ woven wire systems!

### SAFELY CONTAIN AND PROTECT!

Just don't "catch the spill" — prevent it! Our RACK
BACK™ panels bolt directly to your existing pallet rack
uprights creating a sturdy barrier between
inventory...and the ground below. Our durable, allwelded angle-frame design adds all the protection
you need to prevent dangerous spills — protecting
employees while containing inventory.

### SECURE YOUR INVENTORY.

Add end panels and locking gates to your RACK BACK™ panels to create a complete pallet enclosure...designed to control access and prevent inventory theft.

# EVERY SIZE YOU NEED ...READY TO SHIP!

RACK BACK<sup>™</sup> modular panels are stocked in 4- or 5foot heights with widths available to match any beam length. Plus, all stock items are <u>ready-to-ship within</u> 48-hours of your order!

### **ATTRACTIVE AND EASY TO INSTALL**

<u>Installs simple and fast</u> — providing several mounting options to fit your specific needs. And our clean, straight-line design makes for a very attractive warehouse area.





# "BACK ANY RACK" WITH WIRECRAFTERS MODULAR PANEL SYSTEM – OUR PANELS ARE:

- Constructed from 2" x 1" 10-gauge woven wire mesh, welded into a 1-1/4" x 1-1/4" x 1/8" angle frame.
- Stocked in 1-foot increments up to 10-feet wide.
   Wider panels available.
- Stocked in 4- or 5-foot heights and stackable to any height.
- Available with "above the top" extensions to safely contain stored items above the rack structure.

# Pallet RACK BACK™

WIRECRAFTERS, INC. • 800/626-1816 • LOUISVILLE, KY

# "BACK ANY RACK" WITH WIRECRAFTERS MODULAR PANEL SYSTEM.

Sturdy framed panels provide hassle-free installation by bolting

directly to rack uprights with our right angle mounting brackets. Panels may be easily extended above the rack with our "above-the-top" extension supports.

# **■ Panel Mounting Options**



FLUSH MOUNTED\*

RACK BACKS™

In the above photo, the

RACK BACK™ is flush

mounted directly to the

pallet rack uprights.



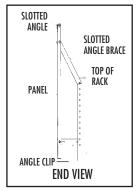
RACK BACK™

Panels mount to the pallet rack upright with an off-set brackets. Off-set brackets from 0"-12" available.

Specify desired overhang when ordering.

**OFF-SET MOUNTED\*** 

## ■ RACK BACK<sup>™</sup> Options



# "ABOVE THE TOP" EXTENSION

Contain loads stored on the top beam. Angle supports extend above the rack, anchoring the RACK BACK<sup>™</sup> panel securely in place.



RACK ENCLOSURES
Completely surround your pallet rack with:

- Left and Right End Panels
- Top/Ceiling Panels
- Sliding or Hinged Gates for the front

\*NOTE: Four brackets per panel are required for installation.

### **Popular Four Foot Panels Five Foot Panels RACK BACK™** Part No. Width x Height Weight Part No. Width x Height Weight **Panel Sizes** 124 12'-0" x 4'-0" 77 125 12'-0" x 5'-0" 90 Panels stocked in 1' wide increments. 10'-0" x 4'-0" 104 63 105 10'-0" x 5'-0" 74 Custom sizes available -9'-0" x 4'-0" 94 58 95 9'-0" x 5'-0" 68 Call for details. 84 8'-0" x 4'-0" 53 85 8'-0" x 5'-0" 63 Four brackets per panel are required for installation. 74 7'-0" x 4'-0" 46 75 7'-0" x 5'-0" 54



### THE RACK BACK™ MODULAR PANEL SYSTEM...

- Mounts directly to pallet racks...fast and easy.
- Available in various widths and heights to accommodate any pallet rack configuration.
- Adds safety and security to your pallet rack system.
- Stock items ship within 48-hours of your order.
- Fast quotation service.
- Nationwide network of dealers and factory-owned warehouses.

# Pallet Rack Gates

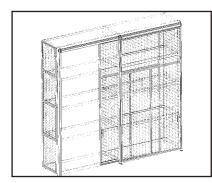
WIRECRAFTERS, INC. • 800/626-1816 • LOUISVILLE, KY

# COMPLETELY ENCLOSE YOUR PALLET RACK SYSTEM AND SECURE INVENTORY!

It's so simple to add extra security to your pallet rack system with WireCrafters hinged and sliding gates. Control access and prevent inventory theft with our pallet rack enclosures.

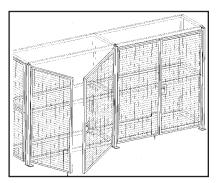
### **CUSTOM DESIGNED GATES.**

Due to the wide-array of sizes available, our instock sliding and hinged gates work for nearly every pallet rack application. When your project calls for a special size, we offer custom design and manufacturing.



### **PALLET RACK SLIDING GATES**

- Ideally suited for mutli-bay application
- Our unique "double track" system keeps doors out of your way, and aisles clear of obstruction
- Full height doors available up to 20-feet tall
- Locking options available for added security.

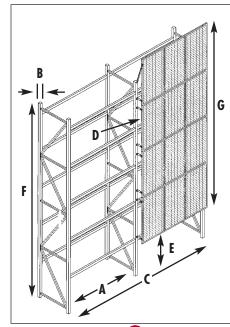


### PALLET RACK DOUBLE HINGED GATES

- Ideally suited for single bay applications
- Mount directly to the rack uprights
- Full height doors available up to 20-feet tall
- Locking options available for added security.

Pallet	Part No.	Opening Width x Height	Weight	Pallet	Part No.	Opening Width x Height	Weight
RACK BACK™	SD-68-8	6'-0" x 8'-01/4"	219	RACK BACK™	DHD-68-8-1	6'-0" x 8'-03/4"	188
Doors	SD-88-8	8'-0" x 8'-01/4"	255	Doors	DHD-88-8-1	8'-0" x 8'-03/4"	213
	SD-108-8	10'-0" x 8'-01/4"	315		DHD-108-8-1	10'-0" x 8'-03/4"	375
SLIDING	SD-610-10	6'-0" x 10'-01/4"	262	DOUBLE-	DHD-610-10-1	6'-0" x 10'-03/4"	208
	SD-810-10	8'-0" x 10'-01/4"	307	HINGED	DHD-810-10-1	8'-0" x 10'-03/4"	237
	SD-1010-10	10'-0" x 10'-01/4"	375		DHD-1010-10-1	10'-0" x 10'-03/4"	520

Double-sliding doors and custom sizes also available.



# RACK BACK™ is easy to order

Fax or call with the following information and we'll fax back a quote and layout drawing in no time — most always on the same day.

- A Beam width between rack uprights
- **B** Upright width
- C Overall number of bays
- **D** Required offset dimension from upright to panel (to allow for pallet overhang)
- E Mounting height above floor (if not flush-to-floor)
- F Overall height of rack uprights
- **G** Desired backing height

### **GET THE MOST FROM YOUR INVENTORY STORAGE!**

With great options like mounting extensions, end panels and gates you can maximize the use of your pallet rack storage system. Our sales representatives can help you develop a plan to best utilize your existing pallet rack. Call today for more information!

# WireCrafters