BACK

Advance Lo-Pro Pushback Systems
The Best Use of Space

ADVANCE STORAGE PRODUCTS

A Division of J.C.M. Industries, Inc.

WHAT ADVANCE PUSHBACK VVILL DO FOR YOU



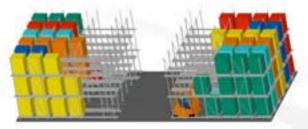
SELECTIVE RACK

- Average of 65% non-productive aisle space.
- Pallet count significantly less than high-density system.




4-DEEP PUSHBACK

- Store substantially more product in the same space as conventional selective rack.
- Eliminate need to expand warehouse or use an outside storage facility.



6-DEEP DRIVE-IN RACK

- 50% Utilization.
- 1,000 rack pallet positions = 500 pallets stored.
- Extensive "Checkerboarding".
- Only one SKU in each bay.
- Rack is subject to forklift damage.



6-DEEP PUSHBACK

- 80% Utilization, average.
- Store 60% more pallets than Drive-In.
- 1,000 rack pallet positions = 800 pallets stored.
- Flexibility to store different SKU's on each level.
- Safer operation and less rack damage the operator never enters the rack.



DOUBLE DEEP REACH

- Requires 8" wider aisle.
- Need special forklift.
- Slower pick & retrieve operation.



2-DEEP PUSHBACK


- Improve productivity up to 40%.
- Product indexes to front position, providing faster put aways and let downs.
- Move pallets in pairs.
- Increase product storage with extra row of pallets.
- Reduce product damage no blind operation.

ABOUT ADVANCE

Advance Storage Products is a technology-driven company dedicated to developing the most efficient and economical solution to

each customer's material

storage needs. Advance started in the design and manufacturing of steel storage products in 1958. We have furnished important installations of nearly every type of pushback system, including high density ASRS, food service, grocery warehouses, freezers, and specialty applications. Advance installations are found from coast to



coast as well as overseas.

Our professional staff brings years of experience to bear in developing the best material handling solution for each project. We back this up with complete state-of-the-art engineering and CAD support. The integrity of Advance design is unassailable.

Advance Pushback Fits Any Rack System

Advance Lo-Pro Pushback System will mount to all types of rack structures.



Advance's welded rail frame configuration is designed to bolt to structural load beams that are used in today's high-tempo warehouse operations.



Advance's J-Hook rail frame configuration provides secure beam connection to step and box beams. No prepunched holes are

required in the beams.



COMBINATION

Advance's unique welded bed frame rail design will adapt to virtually any combination of structural and roll form beams.

LO-PROPUSHBACK

Advance entered the Pushback market in its infancy and has become a leading supplier of Lo-Pro Pushback Systems. Advance Pushback systems are maintenance-free and will provide years of uninterrupted service. We are so confident in our Pushback product, that all our

systems are backed with a limited 3-year warranty. Advance Pushback helps you save space, save time, and save money. Below are a few of the features that make Advance Pushback Systems the best that money can buy:

Captured Wheels

Advance carts are fully captured, preventing cart lift-out by fork truck operators.



Contrasting Colors

These help the operator identify available storage space on upper levels. Galvanizing is also available.



Low Profile

Lowest stack height available - measures 53/4" on the 6deep system. This may provide an extra level of storage for customers with limited vertical clearance.



Pushback Patent Nos.

5,180,069

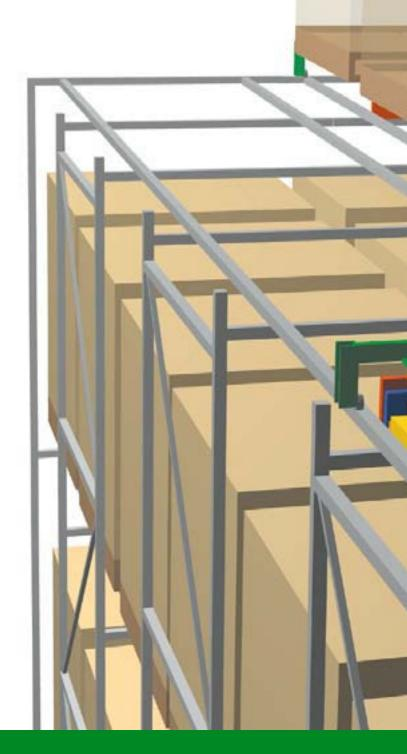
5,312,004

5,415,300

5,598,934

6,092,677

6,129,223



Welded **Linked Carts Rail Frame Larger Wheel** A safety priority! Our Rails are permanently Wheels start and flow linked cart feature prevents aligned at the factory to more easily, with less carts from rolling prevent field misalignment. effort to insure smooth separately and eliminates Reduce Pushback installation cart rollability. Heavy-duty potential runaways. sealed wheels require no costs by up to 15%. maintenance.

ADVANCE PUSHBACK FULL SUPPORT



TIRED OF YOUR DRIVE-IN? RETROFIT IT WITH ADVANCE PUSHBACK!!



ADVANCE PUSHBACK IN USE

Below are just a few examples of ways to make Advance Pushback work for you



PUSHBACK OVER PALLET FLOW



PUSHBACK OVER CARTON FLOW AND FLOOR STACK



DRIVE-IN BELOW



FLOOR MOUNT PUSHBACK